

Tilden - Forest Collection

Immediate Possession

\$532,680 2 Bed + Loft | 2.5 Bath

1,622 Sq.Ft.

Over \$12,000 of Included Upgrades

Designed for family living, Pivot - located in established, tree-lined Rutherford features spacious, bright floor plans with unexpected high-end finishes. Backing rich mature trees, each home is pivoted 65-degrees for ultimate privacy. Pivot is designed with impeccably landscaped yards, private garages, and innovative interior design surrounded by walking trails and lush green parks for the whole family.

Feature Highlights

- Black floor-to-ceiling casement windows that enhance natural light.
- Quartz countertops throughout the home with an upgraded oversized Silgranit kitchen sink.
- Upgraded tiled shower walls, fiberglass base, and barn-style shower door.
- Thoughtful details of minimal trim, upgraded matte black levers, and a single shaker profiled door.
- Private slate patio within a quiet backyard that offers maintenance-free landscaping.

43-1304 Rutherford Rd SW, Edmonton, AB

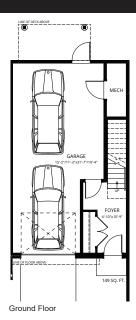


Contact

Kristen Bryant Area Sales Associate kbryant@averton.ca 587.338.5611

Feisal Rahall Area Sales Manager frahall@averton.ca 780.267.7877

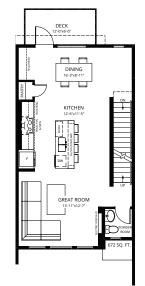
Images and renderings featured are not representative of actual units, variations may be present. Actual usable floor space may vary from the stated floor area. Prices and specifications are subject to change at any time. E.&.O.E. 02/28/2024.



Π


EDROOM

Third Floor









Roof Terrace

Pivot.